Year 1 and 2 Home Learning Week 6 Commencing 8th February 2021

Please also refer to Phonics, Maths and Literacy lessons on the Home Learning page where daily lessons are set out for each of the core subjects. Just to confirm live lesson zoom calls are as follows:

9.00 am Introduction to the day - Myrtle, Willow and Bay classes

9.30 am Year 1 Maths and Year 2 Maths

11.30 am Year 1 Phonics

2.00 pm Year 1 and 2 Literacy (Monday, Wednesday and Thursday)

Reading

Try and read every day to an adult this week. Share a story together and talk about the front cover, what you think the story will be about, the main character, where the story is set and things that happen in the story. Do you think you can try and predict how the story will end?

Geography

We are continuing with our learning experience called Town Planners.

We will be using this week to complete our fieldwork about our local settlement. This fieldwork will take place in Borough Green and around the streets where you live. You will be answering some questions about Borough Green, drawing a map of the village, adding symbols to your map and creating a key. Then you will use Google maps to pinpoint your house and finally you will learn about the directions North, East, South and West as they appear on the points of a compass.

We have included a timetable below, which will help you to organise the home learning during the afternoons this week.

Day	Subject	Where to find the lesson		
Monday	Geography	Remind yourself about Oak Academy Lesson 7, which told us all about human and		
	Explore Borough Green and	physical features https://teachers.thenational.academy/lessons/what-human-		
	answer the questions on the	and-physical-features-can-i-find-in-my-settlement-c8v6ac		
	worksheet attached. Think			
	about the human and physical			
	Geography features you can			
	see, as you walk around			
	Borough Green.			
	Literacy			
	Zoom link at 2.00pm			
Tuesday	Art	Have a look at the photos included below Art Task 1		
	Design and draw your dream			
	playground. What would you			
	include?			
Wednesday	DT	Have a look at the photos included below DT Task 1		
	Make your own playground.			
	Literacy			
	Zoom link at 2.00pm			
Thursday	Geography	Remind yourself about the Oak Academy Lesson 8 which told you how to sketch a		
	Go back to the map of Borough	map of your local settlement https://teachers.thenational.academy/lessons/can-		
	Green you drew several days	<u>i-sketch-a-map-of-my-settlement-6mvkcd</u>		
	ago. Can you improve this map			
	now you have done your	Have a look at the photos included below Geography Task 2		
	fieldwork? Add symbols and			
	key to the map you have	Watch Oak Academy Lesson 9. Click on the following link		
	drawn.	https://teachers.thenational.academy/lessons/can-i-use-symbols-and-a-key-in-		
		<u>my-map-cctkjc</u>		
	Literacy			
	Zoom link at 2.00pm			

Friday	Geography Explore Google maps. See if you can find your house and the road you live on. Go on street view and see if you can follow your route to school. Then learn all about compass points by watching the Oak lesson.	Search Google maps on Google and add your address. Watch Lesson 10 on Oak Academy, Click on the link to learn about compass points https://teachers.thenational.academy/lessons/how-do-i-describe-where-things-are-in-my-settlement-71jket
	PE Dance	Watch the YouTube links for Just Dance Kids. https://www.youtube.com/watch?v=mYLhX6aJ32o https://www.youtube.com/watch?v=mYLhX6aJ32o

Geography

Task 1

LO I can answer questions about my local area

We would like you to take a Geography fieldtrip around Borough Green. Before you set off, please have a look at the Geography questionnaire below. This will help you to decide which parts of Borough Green you need to visit. The places you visit will also be helpful when you draw and add symbols to your map later in the week.

Use this opportunity to identify and talk about any human geography features you see and any physical geography features you see when you are out in Borough Green. You will also be looking at local services including different types of public transport, where you can post a letter or a parcel, the local library, the opticians and dentist's surgeries, the recycling facilities and Borough Green Park and playground.

We also want you to be aware of keeping safe when walking around the village and identifying safe places to cross the road and railway lines.

Geography Questionnaire

- 1. Visit the railway station in Borough Green. Where do the trains go?
- 2. Go and look at the recycling centre next to the station car park. What different things can you recycle here?
- 3. How can you get across the train track safely?
- 4. Can you catch a bus in Borough Green?
- 5. Where is it safe to cross the road outside Sainsbury's supermarket?
- 6. Where is it safe to cross the road on Western Road and on the High Street?
- 7. What times is the library usually open?
- 8. Is there a dentist in the High Street? Why would you go to the dentist?
- 9. Is there an optician in the High Street? Why would you go to the optician?
- 10. Name the different types of play equipment you can see in the playground at Borough Green Park.
- 11. How many churches are there in Borough Green? Can you name them?
- 12. Is there a Post Office in Borough Green?

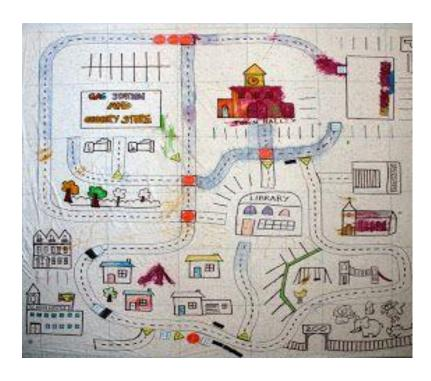
Task 2

LO I can draw an aerial map of Borough Green and then add symbols and a key

After you have completed the Oak Academy Geography Lesson 8, which you can find on the following link

https://teachers.thenational.academy/lessons/can-i-sketch-a-map-of-my-settlement-6mvkcd

Draw your own aerial map of Borough Green. Start by drawing in the main roads and the railway station and train tracks. Have a look at some aerial maps below to help you.





Then watch Oak Academy Lesson 9 by clicking on the following link https://teachers.thenational.academy/lessons/can-i-use-symbols-and-a-key-in-my-map-cctkjc and add symbols and a key to your map.

Task 3

LO I can explore Google street maps and then learn about the importance of compass points

Ask an adult to help you get into Google maps. Ask them to put in your address/postcode and then trace your route to school. Remember to try out street view. Do you recognise the houses, shops and cafes? Look at the road layout and spot all the different types of road markings, pavements and street furniture including barriers, bins and post boxes.


Finally, finish the Town Planners experience by completing the final lesson on the Oak Academy website where you will learn all about compass points and how we use a compass to help us navigate a map. You will learn about the points on a compass - North, East, South and West. Click on this link to access Lesson 10 https://teachers.thenational.academy/lessons/how-do-i-describe-where-things-are-in-my-settlement-71jket


ART

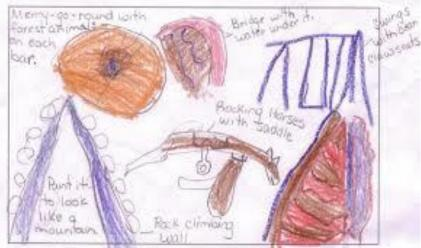
Task 1

LO I can draw my dream playground

Have a look at the ideas below, then draw and colour your dream playground. You might decide to choose a theme for your play equipment or use particular colours. Remember you want it to be a fun place to be with some exciting and challenging pieces of play equipment. Label and describe what you have drawn if you wish.







DT


Task 1

LO I can design and construct a model of a playground

We would like you to design and build a playground. You could use a selection of the following items to build your playground; straws, spent match sticks, blue tack, cardboard, twigs, sellotape, lolly pop sticks, masking tape, cardboard tubes, card, pegs, paper plates, string or play dough/plasticine. Have a look at the ideas below.

Take a photograph of what you have made.







PE

We would like to make sure you are keeping fit and active during your time at home. We thought you might enjoy joining in with a dance session this week.

Task 1

LO I can join in with a Just Dance session

Join in with Just Dance Kids Footloose video on YouTube. Click on the link https://www.youtube.com/watch?v=5TBmPNYjMsU and copy the moves for a fun and uplifting dance session. If you enjoyed this why don't you try the Gummy Bear dance. Click https://www.youtube.com/watch?v=mYLhX6aJ320

We hope you enjoy all these activities and we cannot wait to see what you have been doing. Please email your work to your class teacher on:

mbrown@bgpschool.kent.sch.uk

lausten@bgpschool.kent.sch.uk

awibroe@bgpschool.kent.sch.uk

and don't forget to join us during our daily zoom sessions.

Mrs Brown, Mrs Austen and Mrs Wibroe